



MICHELANGELO BT A

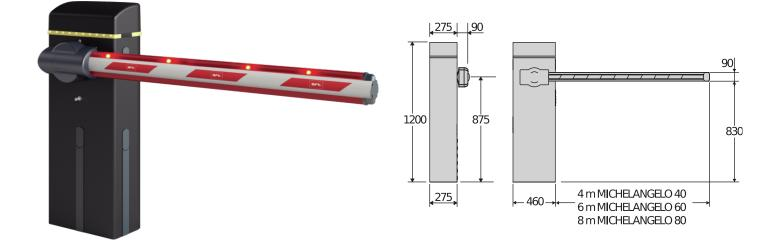
MICHELANGELO BT A



Empowered by

Automatic barriers - road barriers





Range of barriers for very intensive use, for clear openings of up to 8 metres. The wide range of accessories, incorporated flashing light and the arrangement for photocells make them ideal in any context

Relevant features



New control board Merak BM with U-Link connectivity slot, programming display and two-channel radio receiver incorporated. Mounted in the upper part of the barrier for an easier and convenient access.



IP54 protection level and new design.



Limit switch system with electronic adjustment that speeds up installation and ensures maximum precision in movement.







Empowered by

Automatic barriers - road barriers

Relevant features



Backup battery power supply system, installable on-board unit.







BUILDING

MICHELANGELO BT A

Code	Name	Description	
P940076 00002	MICHELANGELO BT A 60 U	Barrier with 24 V power supply for useful passage up to 6 m and opening time 6 s. Impact reaction via Encoder. Control unit with ULink slot, display and receiver in head. RAL 7015 grey colour	Q-Link
P940076 00102	MICHELANGELO BT A 60 U RAL	Barrier with 24 V power supply for useful passage up to 6 m and opening time 6 s. Impact reaction via Encoder. Control unit with ULink slot, display and receiver in head. RAL colour on request.	O U-Link
P940076 00001	MICHELANGELO BT A 60 U 120	Control unit with ULink slot, display and receiver in head. RAL 7015 grey colour Barrier with 24 V power supply for useful passage up to 6 m and opening time 6 s. Impact reaction via Encoder.	O U-Link
P940076 00101	MICHELANGELO BT A 60 U 120 RAL	Control unit with ULink slot, display and receiver in head. RAL colour on request Barrier with 24 V power supply for useful passage up to 6 m and opening time 6 s. Impact reaction via Encoder.	O U-Link
P940077 00002	MICHELANGELO BT A 80 U	Barrier with 24 V power supply for useful passage up to 8 m and opening time 8 s. Impact reaction via Encoder. Control unit with ULink slot, display and receiver in head. RAL 7015 grey colour	O U-Link
P940077 00102	MICHELANGELO BT A 80 U RAL	Control unit with ULink slot, display and receiver in head. RAL colour on request Barrier with 24 V power supply for useful passage up to 8 m and opening time 8 s. Impact reaction via Encoder.	O U-Link
P940077 00001	MICHELANGELO BT A 80 U 120	Control unit with ULink slot, display and receiver in head. RAL 7015 grey colour Barrier with 24 V power supply for useful passage up to 8 m and opening time 8 s. Impact reaction via Encoder.	O U-Link
P940077 00101	MICHELANGELO BT A 80 U 120 RAL	Control unit with ULink slot, display and receiver in head. RAL colour on request Barrier with 24 V power supply for useful passage up to 8 m and opening time 8 s. Impact reaction via Encoder.	O U-Link

MERAK BM8: Incorporated control unit for one 24V operator for sliding gates

MERAK BM8 - Built in



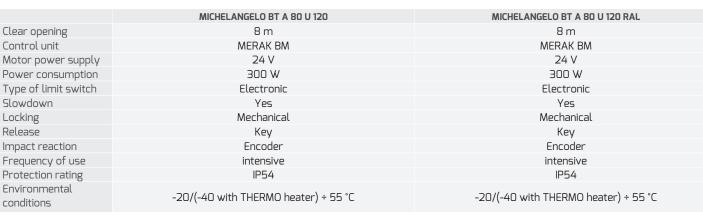
Incorporated control unit for one 24V operator for sliding gates

• Card power supply: 230 V single-phase

• Main characteristics: removable terminal boards withe new colour standard, simplified programming with scenario display, integrated two-channel receiver, D-Track based antisquashing system and slowdown during opening or closing.

	MICHELANGELO BT A 60 U	MICHELANGELO BT A 60 U RAL	MICHELANGELO BT A 60 U 120	MICHELANGELO BT A 60 U 120 RAL	MICHELANGELO BT A 80 U	MICHELANGELO BT A 80 U RAL
Clear opening	6 m	6 m	6 m	6 m	8 m	8 m
Control unit	MERAK BM					
Motor power supply	24 V					
Power consumption	300 W					
Type of limit switch	Electronic	Electronic	Electronic	Electronic	Electronic	Electronic
Slowdown	Yes	Yes	Yes	Yes	Yes	Yes
Locking	Mechanical	Mechanical	Mechanical	Mechanical	Mechanical	Mechanical
Release	Key	Key	Key	Key	Key	Key
Impact reaction	Encoder	Encoder	Encoder	Encoder	Encoder	Encoder
Frequency of use	intensive	intensive	intensive	intensive	intensive	intensive
Protection rating	IP54	IP54	IP54	IP54	IP54	IP54
Environmental conditions	-20/(-40 with THERMO heater) ÷ 55 °C					





RECOMMENDED ACCESSORIES

	D730964 - BM		N728022 - AQ6
0.	adjustable base plate for mod. MICHELANGELO - BM		Complete 6 m rectangular boom for MICHELANGELO
	N728026 - AT 704		N728030 - AT 706
	Round boom ø 70 mm, length 4.3 m. for clear spaces up to 4 m ATT 704		Round boom diam. 70 mm length 6.35 m for MICHELANGELO. for openings up to 6 m
	N728028 - AT 502		N728027 - AT 504
	Second part of telescopic round boom for MICHELANGELO, diam. 50 mm, length 2.6 m.		Second part of telescopic round boom for MICHELANGELO, diam. 50 mm, length 4.6 m.
-	N999606 - OMEGA AQ 6	-	N999607 - OMEGA AT 70
	Accessories pack for AQ 6 boom		Accessories pack for AT 704/706
-	N999386 - ACC MCL ATT		P120072 - KIT ML MCL40
	Accessories pack for ATT 704 / 706 ACC MCL ATT boom		Spring kit for conversion from Michelangelo 60 to Michelangelo 40
	P120028 00001 - PCA N3		P120028 00002 - PCA N4
	Top and bottom rubber cover profile for booms of 3 m max.		Top and bottom rubber cover profile for booms of 4 m max.





Empowered by





MICHELANGELO BT A



Empowered by

Automatic barriers - road barriers

RECOMMENDED ACCESSORIES

	P120028 00003 - PCA N5		P120028 00004 - PCA N6
	Top and bottom rubber cover profile for booms of 5 m max.		Top and bottom rubber cover profile for booms of 6 m max.
	P120028 00005 - PCA N8		P120006 - MCL LAMPO KIT
	Top and bottom rubber cover profile for booms of 8 m max.		Integrated flashing light. The MCL CARD KIT is needed for operation
	P120009 - SCHEDA MCL KIT		P120005 00001 - MCL LIGHT KIT
The second	Control board for KIT MCL LIGHT and KIT MCL LAMPO	- 90% - 90% - 90% - 90% - - 90% -	Light kit (6 lights) for boom. For use in conjunction with PCA. The MCL CARD KIT is necessary for operation
	D573003 - SB	Y	D730088 - FAF
	Aluminium skirt for road barrier booms. Price per linear metre (Calculate length of useful passage minus 40cm)		Fixed rest fork for booms for cementing to ground.
	P125025 - FAF 2R		P120026 - ZFAF2
		99	Additional anchor plates for cementing FAF2 forks to ground.
V	P120023 - FAF 2		D940008 - GA AQ AT
I	Rest fork for booms. For bolting to ground.	/	Movable support leg for AQ or AT booms (on MOOVI, MICHELANGELO and GIOTTO barriers) -
	D940009 - GAMA AQ AT		P120018 - THERMO
	Dampened movable support leg for AQ or AT booms (on MOOVI, MICHELANGELO and GIOTTO barriers) -		Thermostatically controlled heating element for use of GIOTTO BT A, MOOVI, MICHELANGELO BT A barriers to ambient temperatures of -40 $^\circ{\rm C}$
	N190104 - BIR C		P125038 - MCL BT A BAT KIT
	Rubber safety edge (H 30 mm), price per m		Set of backup batteries for MICHELANGELO BT A barriers
	P111401 00001 - VENTIMIGLIA NS		P111001 00003 - RME 2
	Infrared device for BIR C or BAR C safety edges (conforms to EN 12978 Standard)	P	230 V dual channel metal object detector with installation base









RECOMMENDED ACCESSORIES

D110926 00001 - **SPIRA 2X1**

Magnetic loop 2 x 1 m









What is U-Link?

The technology that gives you more power

U-Link, Universal Link, is an exclusive BFT platform that can be used to create high-tech ecosystems. In Home Access Automation, it can be used to communicate with all home access automation devices of any brand. This saves you time and allows you to control everything easily and without any worries.

It is intuitive Easy to install and to use

It is scalable You can add as many devices as you want

It is flexible It allows you to create groups of interconnected products

It is practical Works with or without an internet connection

It is functional Its settings can be controlled remotely using dedicated applications

www.bft-automation.com

Automatic barriers - road barriers



BUILDING

Everything on one screen: find out more about this amazing technology

A world-exclusive platform that **can be used to create high-tech ecosystems** offering a vast range of solutions for many different sectors.

U-Base 2

This proprietary platform which is a key feature of BFT products, thanks to the B-EBA cards and the Clonix U-Link receiver, is suitable for any protocol or product for access automation (including BFT products non-BFT ones and older versions) and it can be used in a variety of different sectors. This means any device becomes a smart device which can be interconnected with other systems, using a language that is becoming universal.



U-Control HOME

U-Control HOME is the application that allows you to open the gate to your home and to remotely control BFT automations using your own smartphone. The iOS version can be used to automatically open the automation when you are close to it.

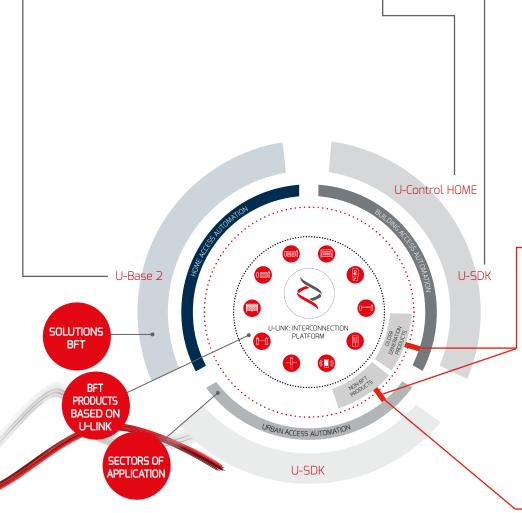


A software package for installation, performing maintenance and identifying any faults in the U-Link compatible operators, easily and conveniently.

3 7	
The sectors	
and the second second	

U-SDK

U-SDK is the application which allows BFT automations to be made compatible and easily integrated with a BMS network.



Clonix U-Link Connect non-native U-Link and non-BFT products to U-Link systems.

Is it possible to connect non-native U-Link BFT operators or other brands of products to U-Link? Yes, thanks to the Clonix receivers. Accessories which accept no limits.



A direct link to your operators.

The B-EBA expansion cards make it possible to connect external devices such as PCs, smartphones and tablets to a BFT operator and a Clonix receiver or to connect multiple BFT products in a U-Link network. These accessories integrate with U-Link technology and with Bluetooth, Wifi, Z-Wave and TCP/IP protocols as well as with the RS485 serial interface. A device that demonstrates exactly what BFT means by interconnectivity.

www.bft-automation.com







INFORMATION REGARDING THE PROTECTION OF THE INDUSTRIAL AND INTELLECTUAL PROPERTY RIGHTS OF BFT. BFT S.p.A. protects its industrial property by depositing trademarks, patents, models and designs. The intellectual property of BFT S.p.A. is protected by copyright law. BFT S.p.A. also protects its know-how by taking measures to protect the technical and commercial information inherent in its company and products. All the products in this catalogue are ORIGINAL BFT MODELS and only BFT S.p.A is authorised to produce them and market them anywhere in the world. All the commercial names in this catalogue are owned by BFT S.p.A, and only BFT S.p.A. is authorised to use them in relation to the corresponding merchandise category. FALSIFIERS WILL BE PROCEEDED AGAINST IN ACCORDANCE WITH BOTH CIVIL AND CRIMINAL LAW. THESE CONDITIONS NOT ONLY GUARANTEE THE INTELLECTUAL PROPERTY RIGHTS OF BFT, BUT ALSO PROTECT CUSTOMERS BY GUARANTEEING THAT THE PRODUCTS THEY ARE PURCHASING ARE ORIGINAL BFT PRODUCTS RESULTING FROM STUDIES AND DESIGNS WITHIN THE BFT COMPANY.